
Equipment Information: Demolition Excavator

R 950

Litronie



LIEBHERR

Technical Data

Engine

Engine	
Rating per ISO 9249	220 kW (299 HP) at 1,800 RPM
Torque	1,450 Nm at 1,100 RPM
Model	Liebherr D944 A7-25 (Stage V)
	or
	Liebherr D944 A7-24 (Stage IV)
	or
	Liebherr D944 A7-20 (non-regulated only for
	select markets)
Туре	4 cylinder in-line
Bore	130 mm
Stroke	150 mm
Displacement	7.964
Engine operation	4-stroke diesel
	Common-Rail, monoturbo
Exhaust gas treatment	DOC + DPF + SCR (Stage V)
	or
	SCR (Stage IV)
	or
	without EGR (non-regulated only for select
	markets)
Cooling system	Water-cooled and integrated motor oil cooler,
	after-cooled and fuel cooled
Air cleaner	Dry-type air cleaner with pre-cleaner, primary
	and safety elements
Fuel tank	770
Urea tank	901
Electrical system	
Voltage	24 V
Batteries	2 x 180 Ah/12 V
Starter	24 V/7.8 kW
Alternator	Three-phase current 28 V/140 A
Engine idling	Sensor controlled
Motor management	Connection to the integrated excavator system
	controlling via CAN-BUS to the economical

Hydraulic Controls

•	
Power distribution	Via control valves in single block with integrated safety valves
Flow summation	To boom and stick
Closed-loop circuit	For uppercarriage swing drive
Servo circuit	
Equipment and swing	Proportional via joystick levers
Travel	 Proportional control via foot pedals or removable levers Speed pre-selection
Additional functions	Proportional regulation via foot pedals or mini- joystick

Hydraulic System

Hydraulic system	Positive Control hydraulic system. Demand- based, double independent pump flows
	Features high system dynamics and sensitivity
	provided by integrated system controlling
	Independent circuit for rotation
Hydraulic pumps	
For equipment	Liebherr, variable displacement, swashplate
and travel drive	double pump
Max. flow	2 x 305 l/min.
Max. pressure	380 bar
For swing drive	Reversible, variable displacement, swashplate pump, closed-loop circuit
Max. flow	205 l/min.
Max. pressure	400 bar
Pump management	Electronic pump management via the integrated system controlling (CAN-BUS) synchronous to the control block
Hydraulic tank	3801
Hydraulic system	1,150 I with demolition equipment
Hydraulic oil filter	1 full flow filter (10 μ m) in return line with integrated fine filter area (5 μ m)
Cooling system	Compact cooler, consisting of a water cooler, with hydraulic oil cooler, gearbox oil cooler, fuel cooler and after-cooler cores and hydrostatically driven fan
MODE selection	Adjustment of engine and hydraulic performance via a mode pre-selector to match application, e.g. for especially economical and environmentally friendly operation or for maximum digging performance and heavy-duty jobs
RPM adjustment	Stepless adjustment of engine output via RPM at each selected mode
Tool Control	20 preadjustable pump flows and pressures for add-on attachments
Attachment system	
Flow	305 l/min.
Pressure	380 bar
Attachment rotation system	
3/3(5)))	
Flow	30 l/min.
	30 l/min. 140 bar

Swing Drive

Drive	Liebherr swashplate motor with integrated brake valve
Transmission	Liebherr compact planetary reduction gears
Swing ring	Liebherr, sealed race ball bearing swing ring, internal teeth
Swing speed	0 - 5,8 RPM stepless
Swing torque	160 kNm
Holding brake	Wet multi-disc (spring applied, pressure released)

Operator's Cab

Operator's Ca	ab .
Cab	Safety cab structure, headlight integrated under the protection, a door with a sliding window (can be opened on both sides), large storing box and several stowing possibilities, shockabsorbing suspension, sounddamping insulating, tinted laminated safety glass, separate window shades for the sunroof window and windscreen, cigarette lighter and 12 V plug, storage bins, lunchbox, cup holder, polycarbonate windows on right side
Operator's seat	Liebherr-Comfort seaf, airsprung with automatic weight adjustment, vertical and longitudinal seat damping including consoles and joysticks. Seat and armrests adjustable separately and in combination, seat heating as standard
Control system	Arm consoles, swinging with the seat
Operation and displays	Large high-resolution colour display with intuitive operation via touchscreen, video, additional colour display for front and side camera, versatile adjusting, control and monitoring facilities, e.g. climate control, implement and attachment parameters, specific demolition display
Air-conditioning	Standard automatic air-conditioning, ambient air function, fast de-icing and demisting at the press of a button, air vents can be operated via a menu. Ambient air and fresh air filters can be easily replaced and are accessible from the outside. Heating-cooling unit, designed for extreme outside temperatures, sensors for solar radiation, inside and outside temperatures. The air conditioning system contains fluorinated greenhouse gases
Refrigerant	R134a
Global warming potential	1,430
Quantity at 25 °C*	1,260 g
CO2 equivalent	1.80 t
Vibration emission**	
Hand/arm vibrations	< 2.5 m/s², according with ISO 5349-1:2001
Whole-body vibrations	< 0.5 m/s ²
Measuring inaccuracy	According with standard EN 12096:1997
Noise emission	70 (0/4)
ISO 6396	L_{pA} (inside cab) = 72 dB(A)
2000/14/EC	L_{WA} (surround noise) = 105 dB(A)

Undercarriage

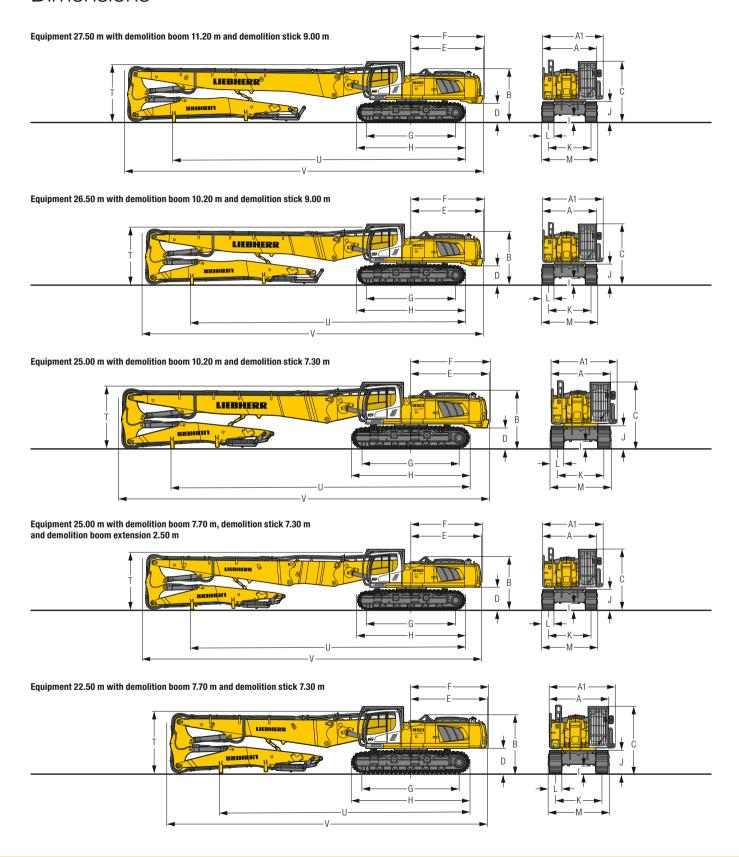
V!t	
Variantes	
VH-HD	Hydraulic variable gauge
LC-V	Mechanical variable gauge
HD	Standard
Drive	Liebherr swashplate motor with integrated brake valve
Transmission	Liebherr compact planetary reduction gear
Maximum travel speed	Low range 2.2 km/h
	High range 3.1 km/h
Net drawbar pull	VH-HD: 488 kN
on crawler	LC-V/HD: 457 kN
Track components	D8L, maintenance-free
Track rollers/	VH-HD: 11/3
Carrier rollers	HD: 9/2
	LC-V: 10/3
Tracks	Sealed and greased
Track pads	Triple grouser
Holding brake	Wet multi-disc (spring applied, pressure released)

Equipment

=qaipiiioiit	
Туре	Combination of resistant steel plates and cast steel components
Hydraulic cylinders	Liebherr cylinders with seal and guidance systems and shock protection
Bearings	Sealed, low maintenance
Lubrication	Automatic central lubrication system (except link and tilt geometry)
Hydraulic connections	Pipes and hoses equipped with SAE split-flange connections
Buckets	Standard equipped with Liebherr tooth system

 $^{^{\}star}$ Valid for standard machine without operator's cab elevation and without height adjustable cab ** For the risk assessment according to 2002/44/EC see ISO/TR 25398:2006

Dimensions



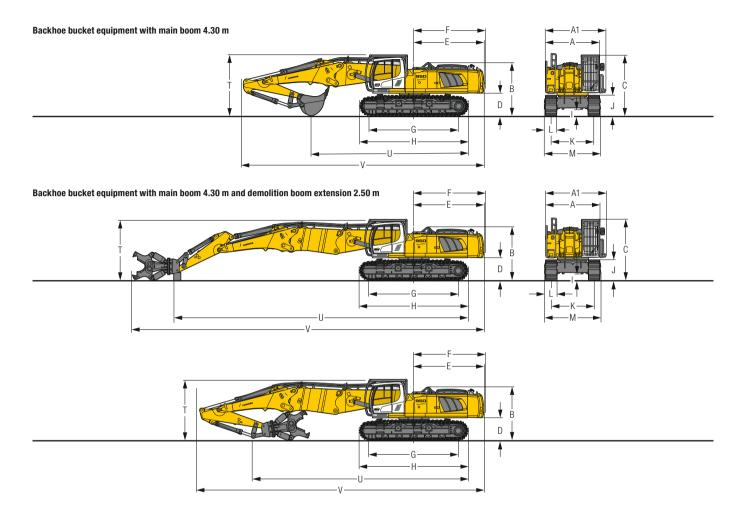
		WILLIAM	101	***
		VH-HD mm	LC-V mm	HD mm
Α	Uppercarriage width	2,985**	2,985**	2,985**
A1	Uppercarriage width with catwalks	3,325	3,325	3,325
В	Uppercarriage height	2,970	3,180	3,075
C	Cab height	3,395	3,605	3,500
D	Counterweight ground clearance	1,070	1,280	1,175
E	Rear-end length	4,015	4,015	4,015
F	Tail swing radius	4,060	4,060	4,060
G	Wheelbase	4,980	4,500	4,500
Н	Undercarriage length	6,040	5,555	5,550
1	Undercarriage ground clearance	350	800	570
J	Track height	1,135	1,175	1,225
K	Track gauge	2,380 - 3,430	2,390 – 2,890	2,900
L	Track pad width	600	600	600
M	Width over tracks	3,100 - 4,150	2,990 - 3,490	3,500
N	Width over steps	3,370 - 4,420*	3,200 - 3,700*	3,715

^{*} width with removable steps

^{**} without door stop device and spacer

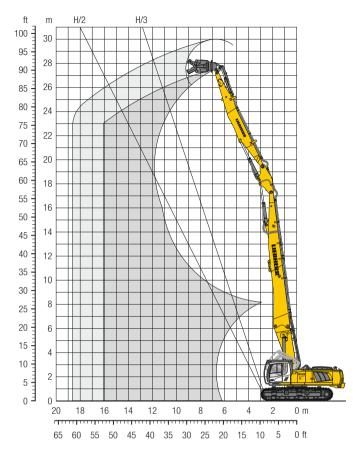
		Demolition equipment 27.50 m		Demolition equipment 26.50 m		Demolition equipment 25.00 m with demolition boom 10.20 m		Demolition equipment 25.00 m with demolition boom 7.70 m			Demolition equipment 22.50 m		ent			
		mm			mm		mm		mm		mm					
		VH-HD	LC-V	HD	VH-HD	LC-V	HD	VH-HD	LC-V	HD	VH-HD	LC-V	HD	VH-HD	LC-V	HD
Т	Boom height	3,200	3,400	3,300	3,200	3,400	3,300	3,200	3,400	3,300	3,200	3,400	3,300	3,200	3,400	3,300
U	Length on ground	15,400	15,100	15,100	15,300	15,000	15,000	12,800	12,500	12,500	15,300	15,000	15,000	12,800	12,500	12,500
V	Overall length	20,000	20,000	20,000	19,000	19,000	19,000	19,000	19,000	19,000	18,900	18,900	18,900	16,400	16,400	16,400

Dimensions



		Stick length	Backhoe bucket equipm	nent		Backhoe bucket equipment with demolition boom extension			
		m	VH-HD	mm LC-V	HD	VH-HD	mm LC-V	HD	
T	Boom height	2.10	3,400	3,500	3,450	3,400	3,500	3,450	
		2.60	3,450	3,550	3,500	3,350	3,450	3,400	
U	Length on ground	2.10	8,750	8,450	8,500	11,250	10,950	11,000	
		2.60	8,300	7,950	8,050	12,000	11,750	11,800	
U1		2.10	_	-	_	-	_	-	
		2.60	-	-	-	16,350	16,150	16,200	
٧	Overall length	2.10	13,500	13,500	13,500	16,000	16,000	16,000	
		2.60	13,500	13,500	13,500	16,000	11,600	16,000	
V1		2.10	_	_	_	_	_	_	
		2.60	-	-	-	19,600	19,600	19,600	

Demolition Equipment 27.50 m



Reach Limitation

	12 m	14 m	16 m
Demolition boom 11.20 m			
+ Intermediate boom	Attach	ment w	reight*
+ Demolition stick 9.00 m		in t	
VH-HD-Undercarriage lengthwise	3.00	3.00	3.00
transverse	3.00	3.00	2.25
LC-V-Undercarriage lengthwise	3.00	3.00	2.50
transverse	3.00	2.00	1.50
HD-Undercarriage lengthwise	_	-	_
transverse	_	_	_

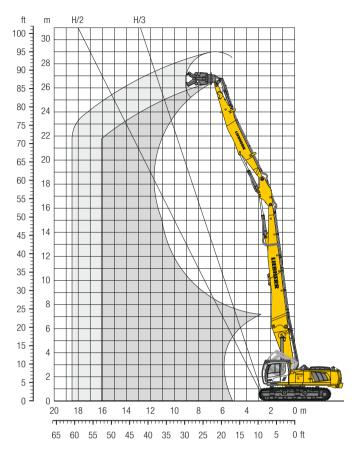
^{*} included quick coupler, adapter plate and attachment

Operating Weight and Ground Pressure

The operating weight includes the basic machine with counterweight 13.1 t including $3.9\,$ t removable, demolition boom 11.20 m, intermediate boom 2.25 m, demolition stick 9.00 m and attachment $3.0\,$ t.

Undercarriage		VH-HD	LC-V	HD
Pad width	mm	600	600	600
Weight	kg	75,550	68,050	65,050
Ground pressure	kg/cm ²	1.18	1.16	1.11

Demolition Equipment 26.50 m



Reach Limitation

	12 m	14 m	16 m
Demolition boom 10.20 m			
+ Intermediate boom	Attach	ment w	reight*
+ Demolition stick 9.00 m		in t	
VH-HD-Undercarriage lengthwise	3.00	3.00	3.00
transverse	3.00	3.00	2.50
LC-V-Undercarriage lengthwise	3.00	3.00	2.50
transverse	3.00	2.00	1.50
HD-Undercarriage lengthwise	3.00	3.00	2.25
transverse	2.75	2.00	_

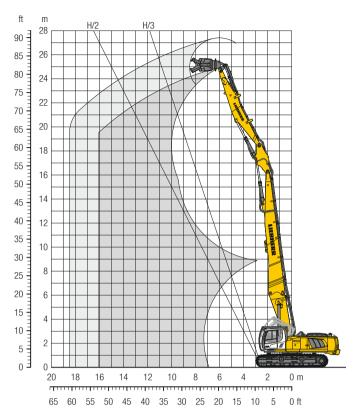
^{*} included quick coupler, adapter plate and attachment

Operating Weight and Ground Pressure

The operating weight includes the basic machine with counterweight 13.1 t including $3.9~\rm t$ removable, demolition boom 10.20 m, intermediate boom 2.25 m, demolition stick 9.00 m and attachment $3.0~\rm t$.

Undercarriage		VH-HD	LC-V	HD
Pad width	mm	600	600	600
Weight	kg	73,900	66,400	63,400
Ground pressure	ka/cm²	1 15	1.14	1.08

Demolition Equipment 25.00 m



Reach Limitation

		12 m	14 m	16 m
Demolition boom 10.20 m				
+ Intermediate boom		Attach	ment w	reight*
+ Demolition stick 7.30 m			in t	
VH-HD-Undercarriage	lengthwise	3.50	3.50	3.50
	transverse	3.50	3.00	2.25
LC-V-Undercarriage	lengthwise	3.50	3.50	2.75
	transverse	3.00	2.25	1.50
HD-Undercarriage	lengthwise	3.50	3.50	2.75
	transverse	2.75	2.00	1.50

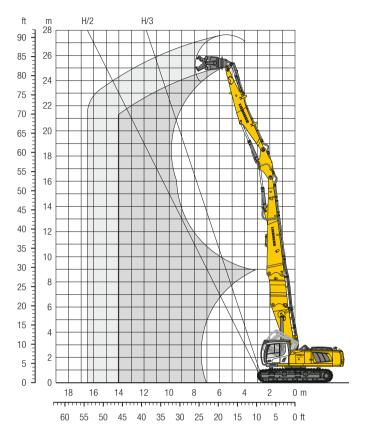
^{*} included quick coupler, adapter plate and attachment

Operating Weight and Ground Pressure

The operating weight includes the basic machine with counterweight 13.1 t including $3.9\ t$ removable, demolition boom 10.20 m, intermediate boom 2.25 m, demolition stick 7.30 m and attachment $3.5\ t$.

Undercarriage		VH-HD	LC-V	HD
Pad width	mm	600	600	600
Weight	kg	74,100	66,600	63,600
Ground pressure	kg/cm ²	1.15	1.14	1.09

Demolition Equipment 25.00 m



Reach Limitation

		12 m	14 m	16 m
Demolition boom 7.70 m				
+ Demolition boom extension 2.50 m				
+ Intermediate boom		Attach	ment w	reight*
+ Demolition stick 7.30 m			in t	
VH-HD-Undercarriage	lengthwise	3.50	3.50	3.25
	transverse	3.50	2.75	2.00
LC-V-Undercarriage	lengthwise	3.50	3.25	2.25
	transverse	2.25	1.50	_
HD-Undercarriage	lengthwise	3.50	3.00	2.25
-	transverse	2.50	1.75	_


^{*} included quick coupler, adapter plate and attachment

Operating Weight and Ground Pressure

The operating weight includes the basic machine with counterweight 13.1 t including 3.9 t removable, demolition boom 7.70 m, demolition boom extension 2.50 m, intermediate boom 2.25 m, demolition stick 7.30 m and attachment 3.25 t.

Undercarriage		VH-HD	LC-V	HD
Pad width	mm	600	600	600
Weight	kg	75,850	68,350	65,350
Ground pressure	ka/cm²	1.18	1.17	1.12

Demolition Equipment 22.50 m



Reach Limitation

		10 m	12 m	14 m
Demolition boom 7.70 m + Intermediate boom + Demolition stick 7.30 m		Attach	ment w	reight*
VH-HD-Undercarriage	lengthwise	3.50	3.50	3.50
	transverse	3.50	3.50	2.25
LC-V-Undercarriage	lengthwise	3.50	3.50	2.75
	transverse	3.50	2.50	1.50
HD-Undercarriage	lengthwise	3.50	3.50	2.50
	transverse	3.25	2.50	1.50

^{*} included quick coupler, adapter plate and attachment

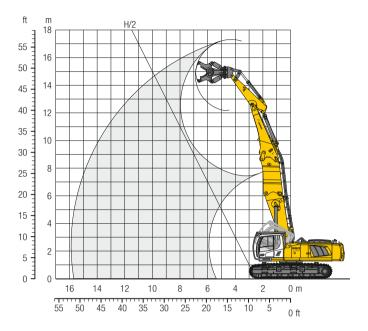
Operating Weight and Ground Pressure

The operating weight includes the basic machine with counterweight 9.2 t, demolition boom 7.70 m, intermediate boom 2.25 m, demolition stick 7.30 m and attachment 3.5 t.

Undercarriage		VH-HD	LC-V	HD
Pad width	mm	600	600	600
Weight	kg	69,300	61,800	58,800
Ground pressure	kg/cm ²	1.08	1.06	1.00

Backhoe Bucket

with Main Boom 4.30 m and Demolition Boom Extension 2.50 m



Operating Weight and Ground Pressure

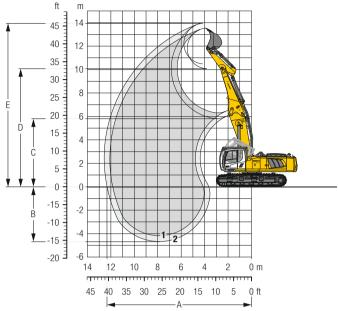
The operating weight includes the basic machine with counterweight 9.2 t, main boom $4.30 \ m,$ demolition boom extension 2.50 m, HD stick 2.60 m and attachment* 4.5 t.

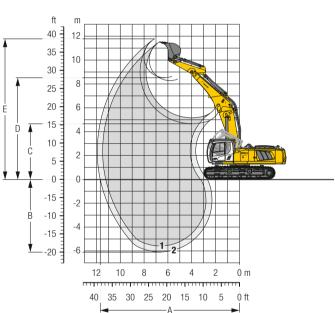
Undercarriage		VH-HD	LC-V	HD
Pad width	mm	600	600	600
Weight	kg	69,925	62,425	59,425
Ground pressure	kg/cm ²	1.09	1.07	1.01

^{*} included quick coupler, adapter plate and attachment

Backhoe Bucket

with Main Boom 4.30 m





Digging Envelope

Main Boom pinned in upper (in lower) bearing

Stick length m	2.10	2.60
A Max. reach at ground level m	11.85 (11.20)	12.35 (11.70)
B Max. digging depth m	4.20 (5.60)	4.70 (6.10)
C Min. dumping height m	6.30 (5.15)	5.80 (4.65)
D Max. dumping height m	10.05 (8.30)	10.50 (8.50)
E Max. cutting height m	13.55 (11.50)	13.95 (11.80)

Forces

		1	2
Stick digging force (ISO 6015)	kN	229	201
Bucket digging force (ISO 6015)	kN	237	237
Stick digging force (SAE J1179)	kN	218	193
Bucket digging force (SAE J1179)	kN	212	212
Max. bucket digging force ISO			300 kN

Operating Weight and Ground Pressure

The operating weight includes the basic machine with counterweight 9.2 t, main boom 4.30 m, HD stick 2.10 m and HD bucket 1.25 m³ (1,380 kg).

Undercarriage		VH-HD	LC-V	HD
Pad width	mm	600	600	600
Weight	kg	63,600	56,100	53,100
Ground pressure	kg/cm ²	0.99	0.96	0.91

Buckets Machine stability per ISO 10567* (75% of tipping capacity)

ing th	acity 7451	ght		dercarriage ads 600 mm)		ercarriage ads 600 mm)		rcarriage ads 600 mm)
Cutt widt	So ga	Wei	Stick le	ngth (m)	Stick le	ngth (m)	Stick le	ngth (m)
mm	m³	kg	2.10	2.60	2.10	2.60	2.10	2.60
1,350	1.50	1,470	A	A	A	A	A	A
1,500	1.75	1,560	A	A	A	A	A	A
1,650	2.00	1,700	A	A	A	A	A	A
1,650	2.25	1,820	A	A	A	A	A	
1,850	2.50	1,990	A	A	A	-	-	

^{*} Indicated loads are based on ISO 10567, at maximum reach, and may be swung 360° on firm and even ground

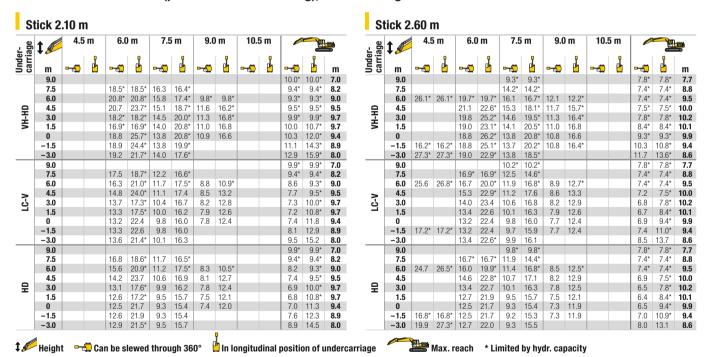
Max. material weight \blacktriangle = \leq 2.0 t/m³, \blacksquare = \leq 1.8 t/m³, \blacksquare = \leq 1.5 t/m³

Lift Capacities

with Main Boom 4.30 m (pinned in upper bearing), Counterweight 9.2 t and Track Pads 600 mm

	Stick 2	2.10 r	n												S	tick 2	.60 r	n											
۷	# 1 <i>#</i>	4.5	5 m	6.0) m	7.5	5 m	9.0) m	10.5	5 m				-ge	1	4.5	m	6.0	m	7.5	5 m	9.0) m	10.	5 m			
Under-	m carri	<u></u> 4	<u>L</u>	<u>⊶-5</u>	ď	5	ď	<u>⊶</u> 50	ď	5	ď		<u>L</u>	m	Under- carriage	m	⊶ 5	<u>L</u>	5	<u>L</u>	<u>⊶-</u>	ď	5	<u>L</u>	<u>⊶</u>	<u>L</u>	5	<u>L</u>	m
	12.0															12.0	12.9*	12.9*									12.1*	12.1*	4.6
	10.5			14.8*	14.8*							12.1*	12.1*	6.2		10.5			13.6*	13.6*							9.2*	9.2*	7.0
	9.0	16.9*	16.9*	17.6*	17.6*	14.8*	14.8*					10.4*	10.4*	7.9		9.0			13.9*	13.9*	13.3*	13.3*					8.2*	8.2*	8.5
_	7.5	28.7*	28.7*	22.1*	22.1*	15.7	18.6*					9.7*	9.7*	9.0	_	7.5	17.7*	17.7*	16.4*	16.4*	15.4*	15.4*	11.9	12.3*			7.6*	7.6*	9.5
늌	6.0			21.0	24.2*	15.2	19.4*	11.5	16.7*			9.4*	9.4*	9.7	붖	6.0			21.4	23.3*	15.3	19.0*	11.6	15.7*			7.4*	7.4*	10.2
H-H	4.5					14.5	20.3*	11.2	17.0*			9.3*	9.3*	10.1	전-H	4.5			19.9	25.5*	14.6	20.0*	11.3	16.7*	9.0	9.5*	7.4*	7.4*	10.6
_	3.0					13.9	20.8*	10.9	16.7			9.0	9.5*	10.3	_	3.0					14.0	20.6*	10.9	16.7	8.8	12.6*	7.5*	7.5*	10.8
	1.5					13.6	20.4*	10.7	16.4			9.0	9.9*	10.3		1.5					13.6	20.6*	10.7	16.4	8.7	13.2	7.8*	7.8*	10.8
	0					13.5	19.2*	10.6	15.9*			9.3	10.6*	10.0		0			13.9*	13.9*	13.4	19.7*	10.5	16.2*	8.7	9.5*	8.3*	8.3*	10.5
	-1.5					13.6	17.0*	10.7	13.8*			10.1	11.9*	9.5		-1.5			18.6	20.5*	13.5	17.8*	10.6	14.6*			9.2*	9.2*	10.1
	12.0															12.0	14.0*	14.0*										11.6*	4.6
	10.5			15.8*	15.8*							11.8*	11.8*	6.2		10.5			13.7*	13.7*							9.1*	9.1*	7.0
	9.0	17.1*	17.1*	17.3	17.8*	11.9	15.5*					10.3*	10.3*	7.9		9.0			14.0*	14.0*	12.2	13.5*					8.1*	8.1*	8.5
_	7.5	25.8	29.1*	16.5	22.3*	11.6	18.0	8.6	10.7*			8.5	9.6*	9.0	_	7.5	19.6*	19.6*	16.8	17.0*	11.8	15.7*	8.8	12.6*			7.6*	7.6*	9.5
اح	6.0			15.1	24.4*	11.1	17.4	8.4	13.1			7.4	9.4*	9.7	LC-V	6.0			15.5	23.5*	11.2	17.6	8.5	13.2			6.8	7.4*	10.2
=						10.4	16.7	8.1	12.8			6.8	9.3*	10.1	7	4.5			14.1	23.5	10.6	16.8	8.2	12.8	6.5	10.0*	6.3	7.4*	10.6
	3.0					9.9	16.1	7.8	12.4			6.5	9.5*	10.3		3.0					10.0	16.2	7.8	12.5	6.3	10.0	6.0	7.5*	10.8
	1.5					9.6	15.8	7.6	12.2			6.4	10.0*	10.3		1.5					9.6	15.8	7.6	12.2	6.2	9.9	6.0	7.8*	10.8
	0			10.8*	10.8*	9.5	15.7	7.6	12.2			6.7	10.6	10.0		0			12.9	14.7*	9.5	15.6	7.5	12.1	6.2	8.6*	6.2	8.4*	10.5
_	-1.5	_				9.7	15.8	7.7	12.3			7.3	11.6	9.5		-1.5			13.0	20.2*	9.5	15.7	7.5	12.2			6.7	9.3*	10.1
	12.0			45.75	45.44							11.01	44.04	0.0		12.0	13.7*	13.7*	10.01	10.01								11.8*	4.6
	10.5	17.01	17.01	15.4*		11.1	15.01					11.9*	11.9*	6.2		10.5			13.6*	13.6*	11.0	10.5+					9.2*	9.2*	7.0
	9.0	17.0*	17.0*	16.6	17.7*	11.4	15.2*	0.4	0.04			10.1	10.4*	7.9		9.0	40.74	40.74	14.0*	14.0*	11.6	13.5*	0.0	40.54			8.1*	8.1*	8.5
	7.5	24.9	28.9*	15.8	22.2*	11.1	17.5	8.1	9.9*			8.1	9.7*	9.0		7.5	18.7*	18./*	16.2	16.7*	11.3	15.5*	8.3	12.5*			7.4	7.6*	9.5
€	6.0			14.5	24.1	10.6	16.9	8.0	12.7			7.0	9.4*	9.7	웊	6.0			14.9	23.5*	10.7	17.1	8.1	12.8	0.4	0.0	6.5	7.4*	10.2
_	4.5					9.9	16.1	7.7	12.3			6.4	9.3*	10.1	_	4.5			13.5	22.8	10.1	16.3	7.8	12.4	6.1	9.8	6.0	7.4*	10.6
	3.0					9.4	15.5	7.4	12.0			6.1	9.5*	10.3		3.0					9.5	15.6	7.4	12.0	6.0	9.6	5.7	7.5*	10.8
	1.5			10.0*	10.0*	9.1	15.2	7.2	11.8			6.1	9.8	10.3		1.5			10.0	140*	9.1	15.2	7.2	11.7	5.9	9.5	5.7	7.8*	10.8
	0			10.2*	10.2*	9.0	15.1	7.1	11.7			6.3	10.2	10.0		0			12.2	14.3*	8.9	15.0	7.1	11.6	5.9	9.0*	5.9	8.4*	10.5
	-1.5					9.1	15.2	7.3	11.8			6.9	11.1	9.5		-1.5			12.3	20.4*	9.0	15.1	7.1	11.7			6.3	9.2*	10.1


with Main Boom 4.30 m (pinned in lower bearing), Counterweight 9.2 t and Track Pads 600 mm



The load values are quoted in tons (t) at stick end (without bucket), and may be swung 360° on firm and even ground. Adjacent values are valid for the undercarriage when in the longitudinal position. Capacities are valid for 600 mm wide track pads. Indicated loads are based on ISO 10567 standard and do not exceed 75% of tipping or 87% of hydraulic capacity (indicated via *). Without bucket cylinder, link and lever the lift capacities will increase by 625 kg. Lifting capacity of the excavator is limited by machine stability and hydraulic capacity.


According to European Standard, EN 474-5: In the European Union excavators have to be equipped with an overload warning device, a load diagram and automatic safety check valves on hoist cylinders and stick cylinder(s), when they are used for lifting operations which require the use of lifting accessories.

Dimensions and Weights



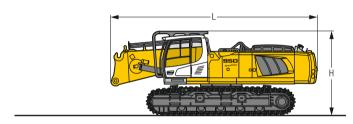
Basic Machine without counterweight with cab tiltable 30° and integral protection grid

		VH-HD	LC-V	HD
L	mm	8,150	8,150	8,150
Н	mm	3,395	3,605	3,500
Weight	kg	48,100	40,600	37,600



Basic Machine without counterweight with cab tiltable 30° and integral protection grid on tilting device

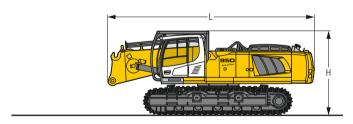
		VH-HD	LC-V	HD
L	mm	8,150	8,150	8,150
H	mm	3,395	3,605	3,500
Weight	ka	48.500	41.000	38.000



Basic Machine

with counterweight 9.2 t, cab tiltable 30° and integral protection grid

		VH-HD	LC-V	HD
L	mm	8,400	8,400	8,400
Н	mm	3,395	3,605	3,500
Weight	kg	56,000	48,500	45,500

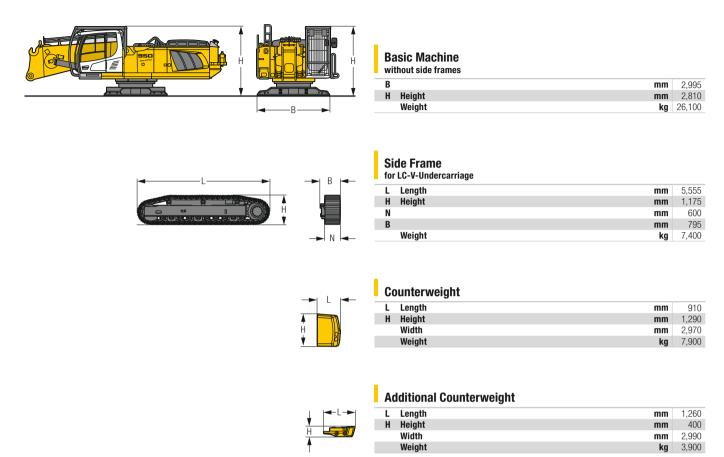


Basic Machine

with counterweight 9.2 t, cab tiltable 30° and integral protection grid on tilting device

		VH-HD	LC-V	HD
L	mm	8,400	8,400	8,400
Н	mm	3,395	3,605	3,500
Weight	ka	56,400	48.900	45.900

Dimensions and Weights

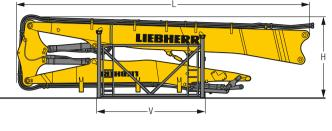


400

2,990 3,900

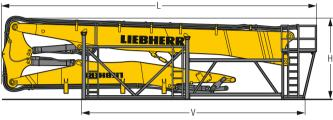
mm

mm



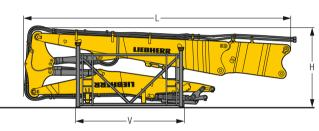
Demolition Equipment with storage rack

			22.50 m	25.00 m	26.50 m	27.50 m
L	Length	mm	8,450	10,950	10,920	11,930
Н	Height	mm	3,250	3,250	3,300	3,300
٧		mm	4,450	4,450	4,445	4,445
	Width	mm	2,200	2,200	2,200	2,200
	Weight without attachment	kg	10,100	11,200	11,400	13,050



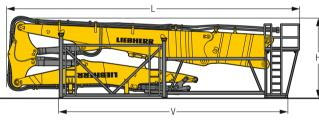
Demolition Equipment with storage rack with catwalks

			22.50 m	25.00 m	26.50 m	27.50 m
L	Length	mm	9,500	11,850	11,830	12,840
Н	Height	mm	3,250	3,250	3,300	3,300
V		mm	6,200	9,150	4,445	4,445
	Width	mm	2,500	2,500	2,485	2,485
	Weight without attachment	ka	10.700	12.000	12,200	13.850



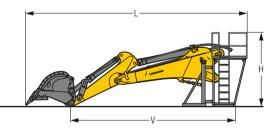
Demolition Equipment with Demolition Boom Extension with storage rack

			25.00 m
L	Length	m	10,950
Н	Height	m	3,250
V	n	m	4,450
	Width	m	2,200
	Weight without attachment	kg	13,190



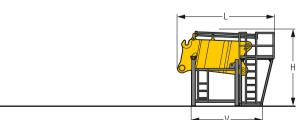
Demolition Equipment with Demolition Boom Extension with storage rack with catwalks

		25.00 m
L	Length mm	12,000
Н	Height mm	3,250
٧	mm	8,700
	Width mm	2,500
	Weight without attachment kg	14,110



Backhoe Equipment with storage rack with catwalks

	Main boom length	m	4.3	30
	Stick length	m	2.10	2.60
L	Length	mm	9,000	9,520
Н	Height	mm	3,020	3,020
V		mm	6,700	7,220
	Width	mm	2,500	2,500
	Weight without bucket	kg	6,185	6,300

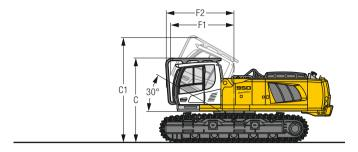


Demolition Boom Extension

with storage rack with catwalks

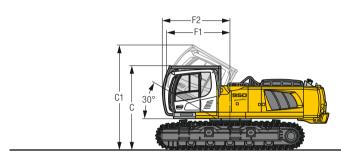
L	Length	mm	3,950
Н	Height	mm	3,150
V		mm	2,925
	Width	mm	2,485
	Weight	kg	4,160

Choice of Cab Elevations



Version with cab tiltable 30° and integral protection grid

		VH-HD	LC-V	HD
C	mm	3,395	3,605	3,500
C1	mm	4,240	4,450	4,345
F1	mm	2,540	2,540	2,540
F2	mm	2,770	2,770	2,770



$\begin{tabular}{ll} \textbf{Version} \\ \textbf{with cab tiltable } 30^\circ \ \text{and integral protection grid on tilting device} \\ \end{tabular}$

		VH-HD	LC-V	HD
C	mm	3,395	3,605	3,500
C1	mm	4,240	4,450	4,345
F1	mm	2,570	2,570	2,570
F2	mm	2,730	2,730	2,730

Serial Equipment

Undercarriage

Lashing eyes

Sprocket double-toothed

Track rollers, lifetime-lubricated

Uppercarriage

Anti-skid surfaces

Automatic swing brake lock

Centralised lubrication system (automatic)

Engine hood with gas spring opening

Handrails

Lockable fuel tank cap

Lockable tool box

Removable counterweight

Sound insulation

Mydraulic System

Filter with integrated fine filters

High pressure circuit with Tool Control and LDC

Hydraulic pressure measuring ports

Medium pressure circuit

Pressure accumulator for controlled lowering of equipment with engine turned off

Shut-off valve between hydraulic tank and pumps

Engine

Air filter with automatic dust ejector

Automatic engine idling/speed increase, controlled via joystick sensors

Common-Rail injection system

Exhaust gas after-treatment system – DOC + DPF + SCR

Fixed geometry turbocharger

Fuel pre-filter and water separator

Intercooler

Power Pack EU Stage V

Power Pack non-regulated countries (for select markets)



Operator's Cab

7" multifunction colour touchscreen + demolition display for LDC

Air conditioning, automatic, tri-zone, controlled via display

Rottle holder

Cab door sliding windows

Cigarette lighter

Coat hook

DEF level on touchscreen

Engine oil level on touchscreen

Fuel level on touchscreen

Hydraulic oil level on touchscreen

Impact resistant one-piece windscreen

Impact resistant roof window

Integral front wiper and washer

Integral protection guard Interior lighting

Left hand side view monitoring camera

LiDAT Plus (Liebherr data transfer system)*

Mechanical hour meters, visible from ground level

Rear view monitoring camera

Rear window emergency exit

Right hand side view monitoring camera

Roll-down sun blinds for windscreen and roof window

Roof wiper and washer

Rubber floor mat, fixed on floor and removable

Storage spaces

Visco-elastic damping

Work mode selector



Pipe fracture safety valves for boom cylinders

Standard boom with quick change coupling

^{*} optionally extendable after one year

Equipment Standard/Option

Undercarriage

Chain guide 1 piece	•
Chain guide 4 pieces	+
Chain guide full length	+
Chain scrapers	+
Special painting	+
Steps	•
Steps wide	+
Tracks, sealed and greased	•
Undercarriage HD	+
Undercarriage LC-V	+
Undercarriage VH-HD	+

Uppercarriage

Air compressor	+
Boxing ring	+
Catwalks tiltable left and right	+
Electric socket on uppercarriage (24 V)	+
Extended tool set including tool box	+
Fogging system	+
Headlight on uppercarriage, front right, LED, 1 piece, protection included	•1)
Headlight on uppercarriage, front right, LED+, 1 piece, protection included	+1)
Headlight on uppercarriage, lateral right, LED+, 1 piece	+1)
Headlights on uppercarriage, rear, LED+, 2 pieces	+1)
Lighting for tank area 1)	+
Lighting for uppercarriage access 1)	+
Radiator fine mesh protection grid	+
Reversible fan drive	+
Rock protection (swing gear and lubrication pipes)	+
Special painting	+
Tank refilling pump fuel	+
Tool set including storage case	•
Transport device for the counterweight	+
Uppercarriage bottom and side protection	+

Hydraulic System

Bypass filter for hydraulic oil	+
Filter for hydraulic hammer return flow	+
High flow	+
Hydraulic for counterweight	+
Liebherr hydraulic oil	•
Liebherr hydraulic oil, adapted for extreme climate conditions	+
Liebherr hydraulic oil, biodegradable	+
Pre-heating system for hydraulic oil (240 V)	+

Engine

Automatic engine shutdown after idling	+
Pre-heating system for fuel, coolant and engine oil (240 V)	+

Operator's Cab

	-	
Ξ	2" seat belt with retractor	•
	3" seat belt with retractor, orange colour	+
	4-points seat belt	+
	Acoustic travel alarm deactivatable	+
	Additional air filtration	+
	Air system for roof window cleaning	+
	Auxilary heater programmable	+
	Coming/Leaving Home with lighting for cabin access	+
	Cool box (12 V)	+
	Dark tinted windows	+
	Electrically adjustable and heated outside rear-view mirrors	+
	Electronic immobiliser	+
	Emergency stop in cab	+
	Fire extinguisher	+
	Footrest	+
	Headlights on cab, front, LED, 2 pieces	•1)
	Headlights on cab, front, LED+, 2 pieces	+1)
	Luminosity control (LED+ headlights) 1)	+
	Operator seat Comfort	•
	Operator seat Premium	+
	Radio Comfort	+
	Radio pre-installation	•
	Rotating beacon on cabin, LED, 1 piece	+
	Sun visor	+

Equipment

Boom bottom protection	+
Bucket cylinder rod protection for backhoe equipment	+
Camera for equipment	+
Centralised lubrication extended for connecting link for backhoe equipment	+
Fogging system for backhoe equipment	+
Fogging system for demolition equipment	+
Headlight on boom, on each side, LED, 1 piece, protection included	●1)
Headlight on boom, on each side, LED+, 1 piece, protection included	+1)
Headlights on equipment, LED, 4 pieces, protections included	•
Headlights on equipment, LED+, 4 pieces, protections included	+
High pressure circuit for backhoe equipment	+
Boom cylinder rods protection	+
LIKUFIX for quick coupler SWA 66 hydraulic	+
Medium pressure circuit for backhoe equipment	+
Overload warning system	+
Pipe fracture safety valve for stick cylinder for backhoe equipment	+
Quick coupler for standard boom	+
Quick coupler SWA 66 hydraulic	+
Quick coupler SWA 66 mechanical	+
Standard boom with multicouplers for demolition boom and backhoe equipment	+
Stick bottom protection	+
Storage rack with catwalks	+
Tool Management	+

1) Equipment not individually available, but only as predefined lighting packages Non-exhaustive list, please contact us for further information.

Options and / or special equipments, supplied by vendors other than Liebherr, are only to be installed with the knowledge and approval of Liebherr in order to retain warranty.